
MATERIAL LIST

BRADEN

AMS10 AHS10



PACCAR WINCH DIVISION

PHONE (918) 251-8511 FAX (918) 259-1575 www.paccarwinch.com

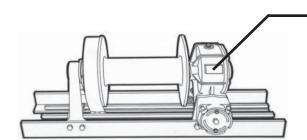
PB-122 R2

Printed in U.S.A.

3-2009

Copyright 2009 PACCAR winch Division All Rights Reserved

P.O. BOX 547 BROKEN ARROW, OK U.S.A. 74013



WINCH MODEL NUMBER WINCH SERIAL NUMBER

Most Braden winches have a raised pad on the housing which is embossed with the model and serial numbers of the winch. Since both of these numbers are extremely important in the shipment of the proper replacement parts, your order should always reference these numbers.

FOR BEST RESULTS, USE ONLY FACTORY CERTIFIED REPLACEMENT PARTS

TO ORDER:

- 1) List model and serial numbers of the winch.
- 2) Refer to illustrations and select the component(s) needed and note item number.
- 3) Find item number on material list, show part number, description, and quantity on your order.
- 4) Refer to parts price list and show price for each component or assembly.

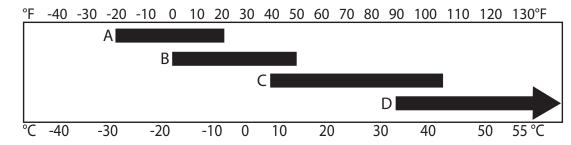
SPECIFICATIONS

Recommended Worm Gear Oil:

We have published the following specifications to help you determine which lubricant is best suited to your application. For simplicity, Braden has listed readily available products in each temperature range which has been tested and found to meet our specifications. This is not to say that other lubricant brands would not perform equally as well.

If the following lubricant brands are not available in your area, make certain your lubricant vendor supplies you with oil that is equivalent to those products listed below.

PREVAILING AMBIENT TEMPERATURE



- A. AGMA Grade 3 EP; Mobilgear 600xp 100 or equivalent
- B. AGMA Grade 5 EP; Mobilgear 600xp 220 or equivalent
- C. AGMA Grade 7 EP; Mobilgear 600xp 460 or equivalent
- D. AGMA Grade 8 EP; Mobilgear 600xp 680 or equivalent

Brand recommendations in tier C climate range:

MOBIL Mobilgear 600xp 460 SHELL Omala 460

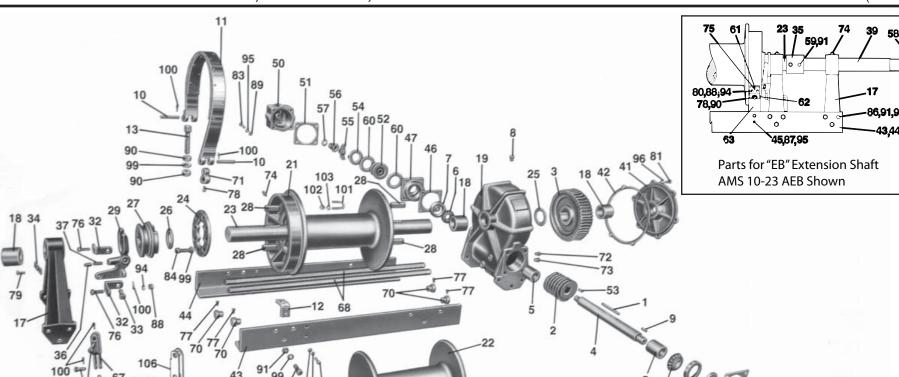
CHEVRON Gear Compounds EP460

TEXACO Meropa 460

A WARNING **A**

Do not use aftermarket additives in worm gear oil. Some additives may contain substances which could cause glazing of brake discs or impede the firm locking action in the brake rotor assembly. Both symptoms could reduce load control which may result in property damage, severe personal injury or death.





BASIC MATERIAL LIST					
ITEM	DESCRIPTION	PART NO.	QTY.		
1	Key	11484	1		
2	Worm, Right Hand	11064	1		
	Worm, Left Hand	11063	1		
3	Worm Gear, Right Hand	11297	1		
3	Worm Gear, Left Hand	11296	1		
4*	Worm Shaft	11485	1		
5*	Spacer	11712	2		
6*	Bearing Cone	18006	2		
7*	Bearing Cup	18043	2		
8	Plug	22775	1		
9*	Key	23367	1		
19	Worm Housing (Includes Item 18)	81052	1		
20*	Sprocket Washer	18045	1		
24	Clutch Plate	11209	1		
25	Thrust Ring	11291	1		
26	Retaining Ring	11046	1		
27	Clutch	11293	1		
28	Key	22755	4		
32	Bracket	11607	2		
34	Shifter Lock	11612	1		
36	Poppet	11608	1		
37	Spring	11592	1		
41	Worm Hsg. Cover (Includes Item 18)	81053	1		
42	Gasket	11706	1		
46	Gasket (1/64)	11593	2-AR		
47*	Bearing Container	22756	2		
48*	Hsg Grease Seal	11005	1		
49	Gasket (1/32)	11594	4-AR		
50	Worm Brake Housing	11613	1		
51	Cover Gasket	11595	1		
52	Rotor Assy.	81114	1		
53	Key	18044	1		
54	Pressure Plate	11610	1		
55	Brake Spring Assy. (Includes Items 56)	88006	1		
56	Adjusting Nut	11599	1		
57	O'Ring	12465	1		
60	Brake Disc	11979	2		
72	Pipe Plug	18009	1		

PARTS FOR AH SERIES WITH CLOSE COUPLED HYDRAULIC MOTORS	121 124 126 127 131 132 133 134 135 122 123 125 128 129 130
--	--

BASIC MATERIAL LIST						
DESCRIPTION	PART NO.	QTY.				
Pipe Plug	18010	1				
Capscrew (3/8 - 16 x 1-1/4 G8 Z)	104132	2				
Capscrew (3/8 - 16 x 1-1/2 G8 Z)	104313	2				
Capscrew (7/16 - 14 x 1 G8 Z)	21964	6				
Capscrew (7/16 - 20 x 2 NF G8 Z)	23585	4				
Capscrew (7/16 - 20 x 4-1/2 NF G8 Z)	23586					
Capscrew (5/8 - 11 x 1-3/4 G8 Z)	103249	8				
Nut (7/16 - 20)	12794	8				
Washer, Shprf	11014	6				
Cable Clamp	11704	1				
Nut (1/2)	101439	2				
Lockwasher (1/2)	11026	2				
Capscrew (5/16 - 24 x 3/4 NF G8 Z)	32265	1				
Lockwasher (5/16)	11024	1				
	DESCRIPTION	DESCRIPTION PART NO.				

	AH SERIES PARTS						
ITEM	DESCRIPTION	PART NO.	QTY.				
121	Worm Shaft	26633	1				
122	Bearing Cone	26258	1				
123	Bearing Cup	26257	1				
124	Gasket	11593	1				
125	Bearing Retainer	26012	1				
126	O'Ring	26722	1				
127	O'Ring	72718	1				
128	Seal Container	26255	1				
129	Quad Ring	26256	1				
130	Snap Ring	25700	1				
131	Rest Button	26263	1				
133	Lockwasher (1/2)	11026	4				
134	Capscrew (1/2 - 13 x 1-1/4 G8 Z)	104174	4				
135	Hydraulic Motor (Single Speed)	26310	1				
133	Hydraulic Motor (Two Speed)	101166	1				

105*	Lockwasher (5/16)
	ese items do not apply to AH Serie

Seal Kit for AMS10 Part Number 62837				
Description	Part No.	Qty.		
Gasket (1/64)	11593	2		
Gasket (1/32)	11594	6		
Cover Gasket	11595	1		
Gasket	11706	2		
Grease Seal	11005	1		
O-Ring	12465	1		
Adjusting Nut Gasket	11601	1		
Adjusting Nut Washer	11600	1		

Seal Kit for AHS10 Part Number 62833					
Description	Part No. Qty.				
Gasket (1/64)	11593 2				
Gasket (1/32)	11594 6				
Cover Gasket	11595 1				
Gasket	11706 2				
O-Ring	12465 1				
O-Ring	26722 1				
Quad Ring	26256 1				
O-Ring	72718 1				

	N	MATERIAL LIST VARIABLES						
	I IV	AMS	AMS	AMS	AMS	AMS	AMS	
		10-18	10-18A	10-18B	10-18AEB	10-18BEB	10-23AEB	
	DESCRIPTION	PART NO.	PART NO.	PART NO.	PART NO.	PART NO.	PART NO.	
10	Pin, Brake Band			11051		11051		2
11 12	Brake Band Assy. Anchor Bracket			81589 11299		81589 11299		1
13	Brake Band Adj. Link			11630		11630		1
14	Brake Shoe Assy. (Incl. Brk. Lng. & Rivet)	88010	88010		88010			1
15	Pin, Clevis (Brake Shoe Link)	18017	18017		18017			1
16	Brake Shoe Link	11587	11587		11587			1
17	Bearing, Leg Assy. (Includes Item 18) Bearing, Leg Assy. (Includes Item 18)	81129	81129	81129	81129	 81129	 81129	1 2
	Bushina	11031	11031	11031				3
18	Bushing				11031	11031	11031	4
21	Cable Drum			11300		11300	81571	1
22	Cable Drum	11304 23933	11304		11304	00704		1
23	Cable Drum Shaft Cable Drum Shaft w/Dual Capstan Lands	23933	23933 22730	23933 22730	22731	22731	23938	1
25	Key	10163	10163	10163				2
29	Shifter Fork		11474	11474	11474	11474	11474	1
30	Shifter Fork	11686						1
31	Pivot Pin	18021	18021		18021		18021	1
33 35	Shifter Fork Pin Coupling			11400	22901	11400 22901	11400 11740	1
38	Shifter Handle	11591						1
39	Extension Shaft				11742	11742	23939	1
40	Brake Spring	18002	18002		18002		18002	1
43	Base Angle FT.	22750	22750	22750	22748	22748	23936	1
44	Base Angle RR.	22751	22751	22751	22749	22749	23937	1
45 58	Capscrew (7/16 - 14 x 1-3/4 G8 Z)			104318	11000	104318	104318	2 1
58	Capstan Pin Capscrew (5/8 - 18 x 4-1/2 G8 Z)				11980 22512	11980 22512	11980 22512	2
61	Drg. Brk. Shoe Assy. (Incl. Brk. Lng. & Rvt.)						88005	1
62	Drag Brake Sleeve						12782	1
63	Drag Brake Bracket						11736	1
65	Clutch Lever		11981	11981	11981	11981	11981	1
66	Clevis Pin		11480	11480	11480	11480	11480	2
67	Double Clevis		11481	11481	11481	11481	11481	1
68	Control Shaft Control Shaft		11482	11482	11482	11482	11482	2
70	Bearing Collar		11669		11669		11669	2
70	Bearing Collar			11669		11669		4
71	Brake Band Lever			11066		11066		1
74	Grease Fitting	18047	18047	18047				3
75	Grease Fitting				18047	18047	18047	4
75	Rollpin Set Screw		13957		13957		12026 13957	3
77	Set Screw			13957		13957		6
78	Jam Nut (3/4 - 10)						11791	2
80	Capscrew (3/8 - 16 x 2-3/4 G8 Z)						104139	2
85	Jam Nut (1/4 - 28)	13468	13468		13468			2
86	Capscrew (5/8 - 18 x 2 G8 Z) Capscrew (5/8 - 18 x 2 G8 Z)	22699	22699	22699	22699	22600	22699	12
87	Nut (7/16 - 14)			13566	22699	22699 13566	13566	18 2
	Nut (3/8 - 16)	11780	11780	11780	11780	11780		4
88	Nut (3/8 - 16)						11780	8
90	Adjusting Screw						11398	1
	Nut (5/8 - 18)	22702	22702					12
91	Nut (5/8 - 18)			22702	22702		22702	14
	Nut (5/8 - 18) Nut (5/8 - 18)				22702	22702	22702	20 22
	Lockwasher (3/8)	27152	27152	27152	27152	27152		4
94	Lockwasher (3/8)						27152	8
95	Lockwasher (7/16)	11025	11025		11025			8
	Lockwasher (7/16)	44070	44070	11025	44070	11025	11025	10
97	Washer Cottor Pin	11072 11078	11072		11072			1
98	Cotter Pin Lockwasher (5/8)	102423	11078 102423		11078			20
	Lockwasher (5/8)			102423				21
99	Lockwasher (5/8)				102423		102423	28
	Lockwasher (5/8)					102423		29
	Cotter Pin	18008						1
100	Cotter Pin		18008	10000	18008	19009	18008	3
	Cotter Pin Shaft Lever		13249	18008	13249	18008	13249	7
106	Shaft Lever		13249	13249	13249	13249	13249	2
407	Cotter Pin		13959		13959		13959	1
107	Cotter Pin			13959		13959		2
_	·	· <u> </u>					·	