
## MATERIAL LIST

# AMS7



PACCAR WINCH DIVISION

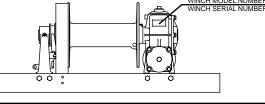
P.O. BOX 547 BROKEN ARROW, OK U.S.A. 74013 PHONE (918) 251-8511 FAX (918) 259-1575 **www.paccarwinch.com** 

PB-228 R3

Printed in U.S.A.

11-2010

Copyright 2010 PACCAR winch Division All Rights Reserved



Serial Numbers and Model Numbers are stamped into the top of the worm gear housing.

Always refer to the Serial Number and Model Number when requesting information or service parts

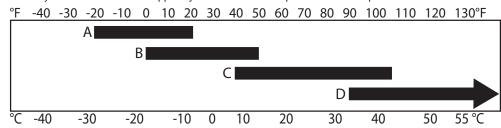
#### TO ORDER:

- 1) List model and serial numbers of the winch.
- 2) Refer to illustrations and select the component(s) needed and note item number.
- 3) Find item number on material list, show part number, description and quantitiy on your order.
- 4) Refer to parts price list and show price for each component or assembly.

#### **SPECIFICATIONS**

#### **Recommended Worm Gear Oil:**

We have published the following specifications to help you determine which lubricant is best suited to your application. For simplicity, Braden has listed one readily available product in each temperature range which has been tested and found to meet our specifications. This is not to say that other lubricant brands would not perform equally as well. If the following lubricant brands are not available in your area, make certain your lubricant vendor supplies you with oil that is equivalent to those products listed below.



- A. AGMA Grade 3 EP; Mobilgear 600xp 100 or equivalent
- B. AGMA Grade 5 EP; Mobilgear 600xp 220 or equivalent
- C. AGMA Grade 7 EP; Mobilgear 600xp 460 or equivalent
- D. AGMA Grade 8 EP; Mobilgear 600xp 680 or equivalent

#### Brand recommendations in tier C climate range:

MOBIL Mobilgear 600xp 460

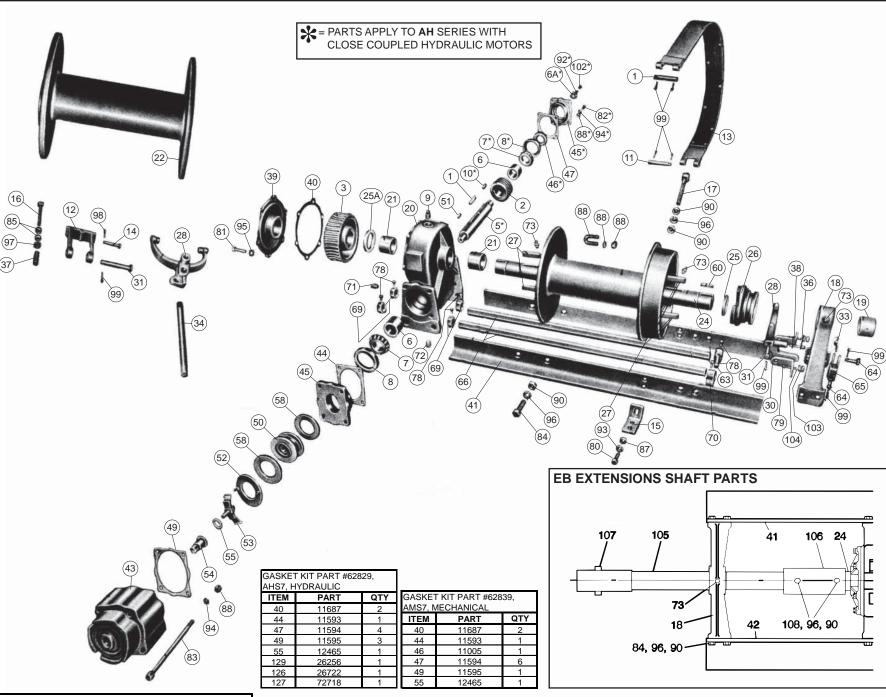
SHELL Omala 460

CHEVRON Gear Compounds EP460

TEXACO Meropa 460

### A WARNING A

**DO NOT** use aftermarket additives in worm gear oil. Some additives may contain substances which could cause glazing of the brake discs or impede the firm locking action in the brake rotor assembly. Both Symptoms could reduce load control which may result in property damage, severe personal injury or death



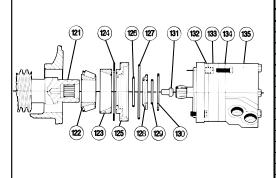
TEM							AMS7-15BEB	
NO.	DESCRIPTION	PART NO.	PART NO.	QT				
11	Brake Band Pin			11051			11051	2
12	Brake Shoe Assembly	88010	88010		88010	88010		1
13	Brake Band Assembly			81588			81588	1
14	Link Pin	18017	18017		18017	18017		1
15	Bracket			11299			11299	1
16	Link	11587	11587		11587	11587		1
17	Link			11630			11630	1
18	Bearing Leg Assembly*	81126	81126	81126	81126			1
10	Bearing Leg Assembly*					81126	81126	2
19	Bushing	11589	11589	11589	11589			1
19	Bushing					11589	11589	2
22	Cable Drum	11680	11680	11615	11679	11680	11615	1
24	Cable Drum Shaft	23932	23932	23932	24249	11283	11283	1
28	Shifter Fork	11686	11474	11474	11686	11474	11474	1
31	Pivot Pin	18021	18021	11400	18021	18021	11400	1
34	Shifter Handle	11591			11591			1
37	Brake Spring	18002	18002		18002	18002		1
41	Rear Base Angle	11282	11282	11282	24251	23050	23050	1
42	Front Base Angle	11281	11281	11281	24250	23049	23049	1
63	Clutch Lever		11981	11981		11981	11981	1
64	Clevis Pin		11480	11480		11480	11480	2
65	Clevis Pin		11616	11616		11616	11616	•
00	Control Shaft		11482			11482		1
66	Control Shaft			11482			11482	2
	Collar		11669			11669		- 2
69	Collar			11669			11669	_
70	Lever			11066			11066	1
70	Grease Fitting	18047	18047	18047	18047			3
73	Grease Fitting					18047	18047	_
	Setscrew		13957			13957		3
78	Setscrew			13957			13957	6
80	Capscrew (3/8 - 16 X 1 1/2 G5)			22694			22694	- 2
0.4	Capscrew (5/8 - 18 x 2 G8)	22699	22699	22699	22699			8
84	Capscrew (5/8 - 18 x 2 G8)					22699	22699	1
85	Jam Nut (1/8 - 28)	13468	13468		13468	13468		2
87	Nut (3/8 - 16 NC)			11780			11780	2
	Nut (5/8 - 18 NF)	22702	22702		22702			8
00	Nut (5/8 - 18 NF)			22702				1
90	Nut (5/8 - 18 NF)					22702		1
	Nut (5/8 - 18 NF)						22702	1
92	Lockwasher (5/16)	11024	11024		11024	11024		1
93	Lockwasher (3/8)			18003			18003	2
	Lockwasher (5/8)	11028	11028		11028			8
	Lockwasher (5/8)			11028				9
96	Lockwasher (5/8)					11028		1
	Lockwasher (5/8)						11028	1
97	Washer (1/4)	11072	11072		11072	11072		-
98	Cotter Pin	11072	11078		11072	11078		1
	Cotter Pin	18008			18008			-
99	Cotter Pin	10000	18008		10000	18008		- (
JJ	Cotter Pin		10000	18008		10000	18008	7
105	Extension Shaft			10000		13372	13372	1
106	Coupling					22899	22899	-
106	1 0					11980	11980	1
107	Capstan Pin Capscrew					11980 21685	11980	2

MATERIAL LIST VARIABLES

\*BEARING LEG ASSEMBLIES INCLUDE BUSHING

	BASIC MATERIAL LIST										
	AMS7-15, AMS7-15A, AMS7-15B			ITEM	PART	DESCRIPTION	QTY.	ITEM	PART	DESCRIPTION	QTY.
ITEM	PART	DESCRIPTION	QTY.	27	11004	Key	4	55	12465	O-Ring	1
1	11606	Key	1	30	11607	Bracket	2	58	11979	Friction Disc	2
2	11190	Worm, Right Hand	1	33	11612	Shifter Lock	1	71	18009	Level Plug	1
	11189	Worm, Left Hand	1	36	11608	Poppet	1	72	18010	Drain Plug	1
3	22895	Worm Gear, Right Hand	1	38	11592	Spring	1	76	11776	Capscrew (3/8 - 16 X 1 1/4 G5)	2
3	22894	Worm Gear, Left Hand	1	39	81045	Worm Housing Cover	1	79	22694	Capscrew (3/8 - 16 X 1 1/2 G5)	2
5	11688	Worm Shaft	1	40	11687	Gasket	2	81	21964	Capscrew (7/16 - 14 X 1 G5)	6
6	11689	Spacer	2	43	11613	Worm Brake Housing	1	82	23585	Capscrew (7/16 - 20 X 2 G8)	4
6A	18045	Washer	1	44	11593	Gasket	1	83	23586	Capscrew (7/16 - 20 X 4 1/2 G8)	4
7	18006	Bearing Cone	2	45	22756	Bearing Container	2	88	12794	Nut (7/16 - 20 NF)	8
8	18043	Bearing Cup	2	46	11005	Grease Seal	1	94	11025	Lockwasher (7/16)	10
9	22775	Plug	1	47	11594	Gasket	6	95	11014	Lockwasher (7/16 external tooth)	6
10	23367	Key	1	49	11595	Gasket	1	100	11590	Cable Clamp	1
20	81864	Worm Housing Assembly	1	50	81114	Rotor Assembly	1	101	13566	Nut (7/16 - 14 NC)	2
21	12968	Bushing	2	51	18044	Key	1	102	11047	Capscrew (5/16 - 24 X 3/4 G5)	1
25	11002	Retaining Ring	1	52	11610	Pressure Plate	1	103	11780	Nut (3/8 - 16 NC)	4
25A	11280	Thrust Ring	1	53	88006	Brake Spring Assembly	1	104	18003	Lockwasher (3/8)	4
26	11685	Clutch	1	54	11599	Adjusting Nut	1	Note: Ref	er to "Materia	al List Variables" for items not shown in basic i	material list.

NOTE: Each bracket (item 30) takes 2 capscrews (1 each, items 76 & 79), 2 nuts (item 103) and 2 lockwashers (item 104. Item 76 with nuts and lockwashers are not shown in the drawing



ITEM	PART DESCRIPTION			
121	26719	Worm Shaft	1	
122	26258	Bearing Cone	1	
123	26257	Bearing Cup	1	
124	11595	Gasket	1	
125	26012	Bearing Container	1	
126	26722	O-Ring	1	
127	72718	O-Ring	1	
128	26255	Seal Container	1	
129	26256	Quad Ring	1	
130	25700	Retaining Ring	1	
131	26263	Rest Button	1	
132		NOT USED		
133	11026	Lockwasher (1/2)	4	
134	104174	Capscrew (1/2 - 13 X 1 1/4 G8 Z)	4	
135	26310	Hyd Motor, Single Speed (Char-Lynn)	1	
	101166	Hyd Motor, 2-Speed (Parker, elec. shift)	1	